BatchMeshing and CAE Data Management as Key Technologies for Six Sigma Compliant CAE Processes for LS-DYNA Simulations

Authors:

<u>Dr. Jochen Seybold</u>, Christof Bäuerle, Matthias Eick and Dr. Marc Ratzel Altair Engineering GmbH, Germany

Correspondence:

Dr. Jochen Seybold Altair Engineering GmbH Calwer Str. 7 D-71034 Böblingen Germany

Tel: +49-(0)7031-6208-125 Fax: +49-(0)7031-6208-99 e-mail: seybold@altair.de

Summary:

The effort to achieve a six sigma process is one of the important ongoing quality assurance activities at many companies. This means that from one million produced products only 3.4 error possibilities occur in manufacturing.

Six sigma requirements to a CAE process is the consistency of design decisions, the repeatability of the process, and the robustness of the product.

To achieve this for LS-DYNA simulations and for the complete CAE process, major uncertainties need to be identified and the overall CAE process and they need to be improved.

BatchMeshing is a technology to reduce the cost and time for meshing and to improve the robustness of the created simulation models. If meshes are created manually by hand, the sensitivity and scatter of the results is higher than for meshes created with the BatchMesher. This means, that BatchMeshing is a contribution to a six sigma design, because it leads to a robust design, but only if the BatchMeshing process itself is controlled, to make the process reproducible.

This can be achieved with an automated BatchMeshing process which has a connection to the CAD product structure and builds models automatically based on this information. It must be known from which CAD parts we have created the meshes, which quality and status the meshes have, which modules have been used, which load cases have been simulated, and what results, reports and documents belong to this simulation.

All data from all simulation disciplines belonging to the simulated product need to be managed and consistency for design decisions is mandatory required. CAE data and process management is an enabler for this and available.

Keywords:

BatchMeshing, CAE Data Management, Robust Design, Six Sigma CAE



Altair

BatchMeshing and CAE Data Management as Key Technologies for Six Sigma Compliant CAE Processes for LS-DYNA Simulations

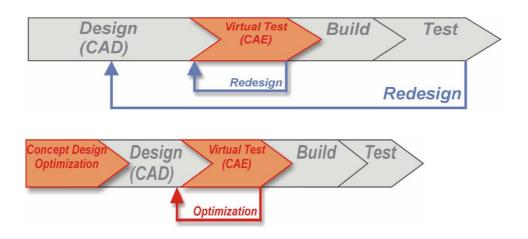
Dr. Jochen Seybold, Christof Bäuerle, Matthias Eick and Dr. Marc Ratzel
Altair Engineering GmbH, Germany

5. LS-DYNA FORUM

Modeling Process Integration 12th – 13th October 2006, Ulm

Vision







Challenges



- Need for innovation, shorter time-to-market, product performance
- High cost of design iterations
- Even higher cost of changes to the design concept
- Six sigma requirements
 - · Robustness of the product
 - · Consistency of design decisions
 - · Repeatability of the design process
- Amount of data produced
 - · Data management
 - Best design practices
 - Knowledge management
- Need for up-to-date performance and manufacturing validation
- Amount of uncreative engineering time involved in modeling
- Fragmented CAE environment



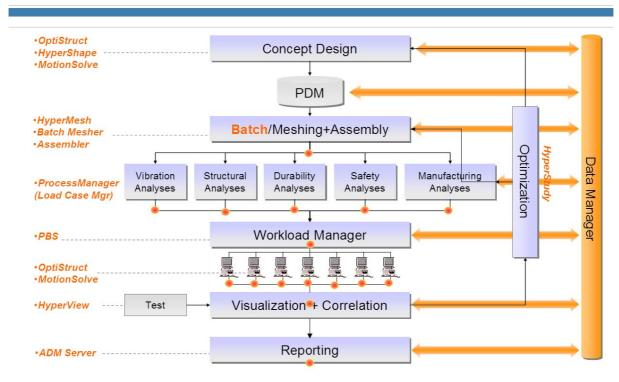
5. LS-DYNA FORUM, Modeling Process Integration, 12th – 13th October 2006, Ulm

Copyright © 2006 Altair Engineering, Inc. All rights reserved.

.

HyperWorks: The Engineering Framework



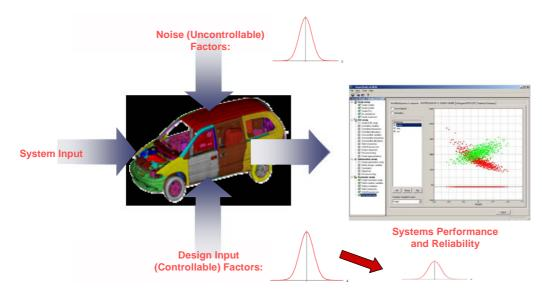


5. LS-DYNA FORUM, Modeling Process Integration, 12th – 13th October 2006, Ulm

Copyright © 2006 Altair Engineering, Inc. All rights reserved.

Six-Sigma CAE: Influence of BatchMeshing





BatchMeshing to reduce scatter

"Operating points of a design variable are set at an optimum value so that product performance is less sensitive to random factors"



5. LS-DYNA FORUM, Modeling Process Integration, 12th - 13th October 2006, Ulm

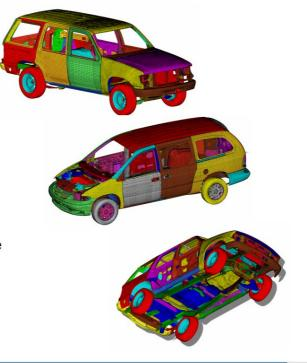
Copyright © 2006 Altair Engineering, Inc. All rights reserved.

7

BatchMeshing



- FULLY Automatic Geometry Cleanup and Meshing
 - Imports all geometry formats supported by HyperMesh
 - Detects special geometric features such as beads, fillets and flanges
 - Removes unwanted holes or adds washers around bolted locations
 - Meshes models with special optimization routines to create the best quality elements
 - Runs in a GUI mode or a fully automatic batch mode, both requiring minimal inputs for automatic meshing

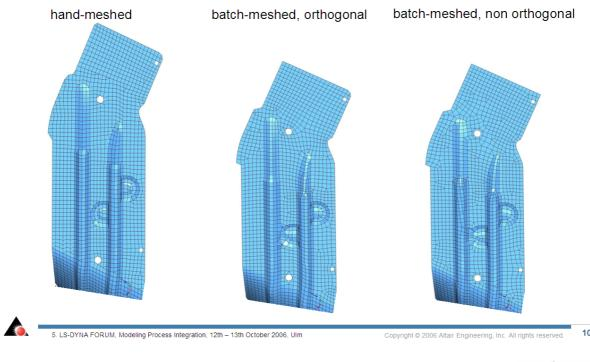


5. LS-DYNA FORUM, Modeling Process Integration, 12th - 13th October 2006, Ulm

Copyright © 2006 Altair Engineering, Inc. All rights reserved

BatchMeshing Different Mesh Strategies





BatchMeshing Simulation Data



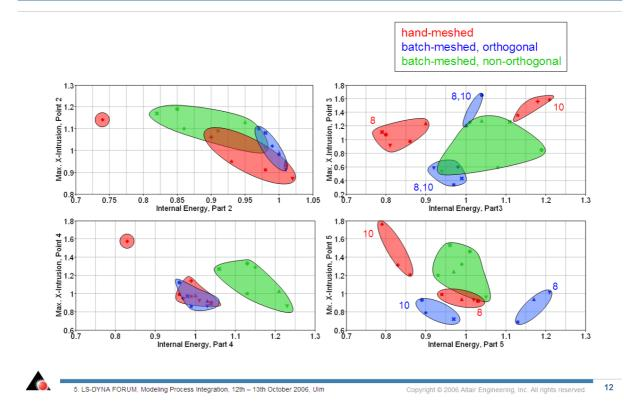
- Body in white in a front-crash with LS-Dyna (3 LS-Dyna versions)
- 102 parts, 13.6 m/s initial velocity
- Models: Hand-meshed / batch-meshed (orthogonal) / batch-meshed (non orthogonal)

Name	Element size in the chassis beam	Number of elements	% - Trias
hm_10	10	229000	6.7
bm_10 (orth.)	10	227200	6.7
bm_10 (non orth.)	10	234700	7.3
hm_8	8	234800	6.6
bm_8 (orth.)	8	232100	6.6
bm_8 (non orth.)	8	238700	7.1



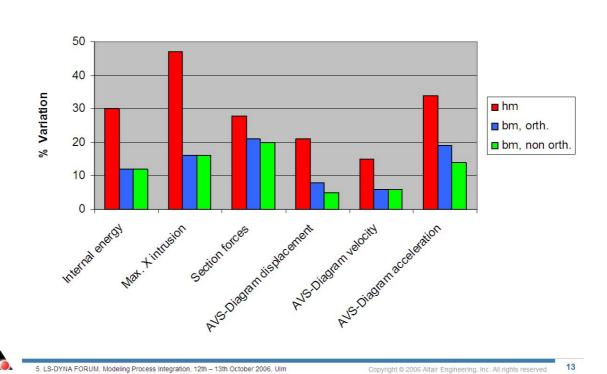
BatchMeshing Scattering (Max. X-Intrusion / Internal Energy)





BatchMeshing Influence of element size (size 8,10)



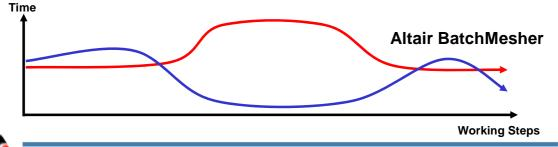


L-I-20

BatchMeshing Conclusion



- Less scattering in the batch-meshed results
- Reduction of the factor ,human being in the meshing process
- Data Management can further improve this process
- Time for meshing:
 - Hand meshed: approx. 150 hours
 - Batch meshed:
 - 30 hours (w/ initial version of software)
 - potential to decrease to 8 hours automated pre and post routines



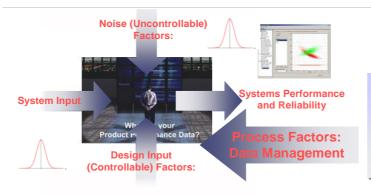
5. LS-DYNA FORUM, Modeling Process Integration, 12th – 13th October 2006, Ulm

Copyright © 2006 Altair Engineering, Inc. All rights reserved

..

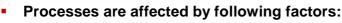
Six-Sigma CAE: Influence of Data Management







Process



- · materials which are used as inputs
 - including information
- methods
 - manual, process automation
 - criteria and various documentations
- machines or equipment being used in the process
 - in process execution or monitoring/measurement
 - personnel who operate the processes



5. LS-DYNA FORUM, Modeling Process Integration, 12th – 13th October 2006, Ulm

Copyright © 2006 Altair Engineering, Inc. All rights reserved

Altair Data Manager for CAE & Test Data

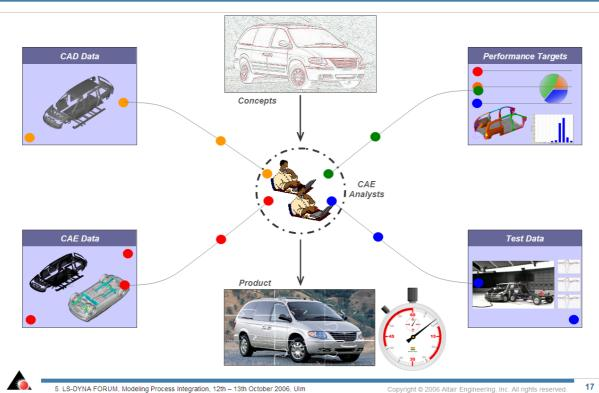




5. LS-DYNA FORUM, Modeling Process Integration, 12th – 13th October 2006, Ulm

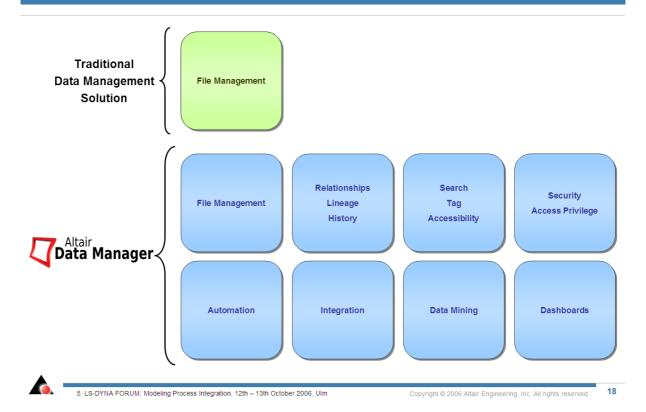
Data Management Challenges





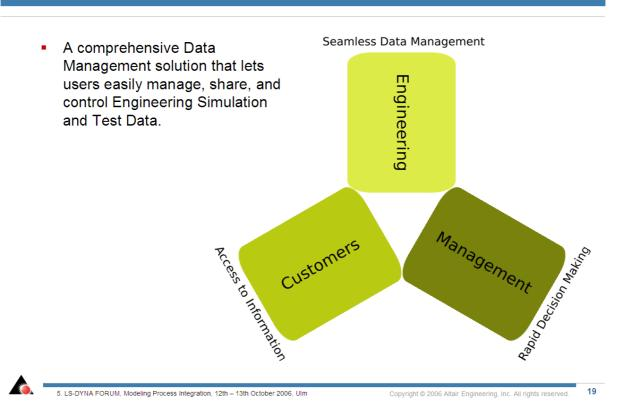
Data Management Components





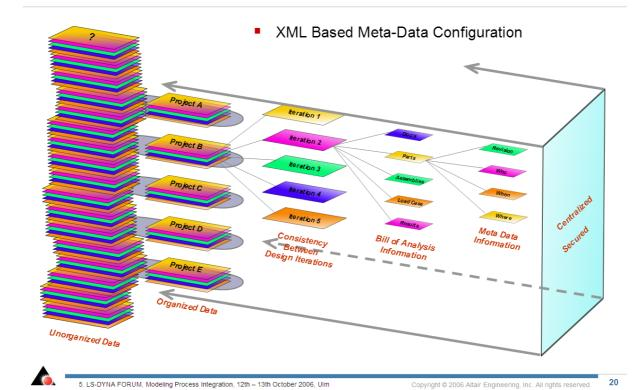
Introducing Altair Data Manager





Data Structure



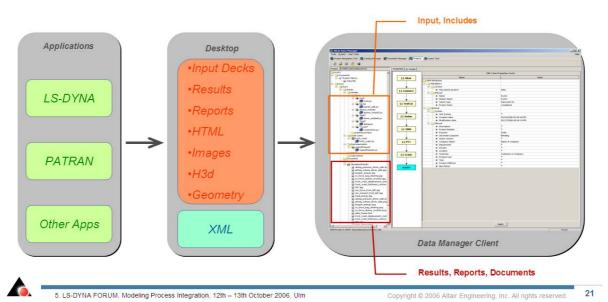


Desktop Data Manager Client



- Pre & Post Application Neutral Client
- For every Application and Solver





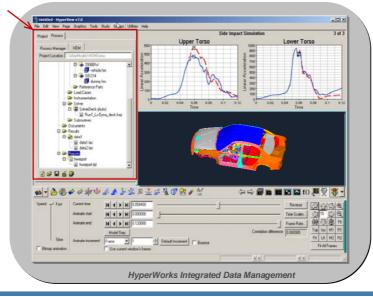
L - I - 24

HyperWorks Integration



- Integration with HyperWorks (HyperMesh, HyperView)
- Open Architecture allows Integration with Applications (ANSYS, PATRAN, Etc.)







5. LS-DYNA FORUM, Modeling Process Integration, 12th – 13th October 2006, Ulm

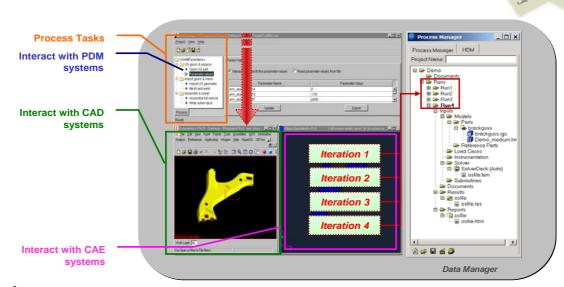
Copyright © 2006 Altair Engineering, Inc. All rights reserved.

22

Automated Data Management



- User/Application Level Process Automation
- Application/Domain Independent Automation/Load Case Framework



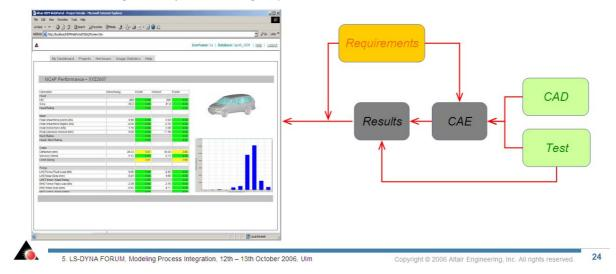
5. LS-DYNA FORUM, Modeling Process Integration, 12th – 13th October 2006, Ulm

Copyright © 2006 Altair Engineering, Inc. All rights reserved

Rapid Decision Making



- Custom Web based Dashboards
 - Performance Metrics Vs Targets
 - · Project Status
- Synergy between
 - · Design Analysis Testing Departments



Common Misperception



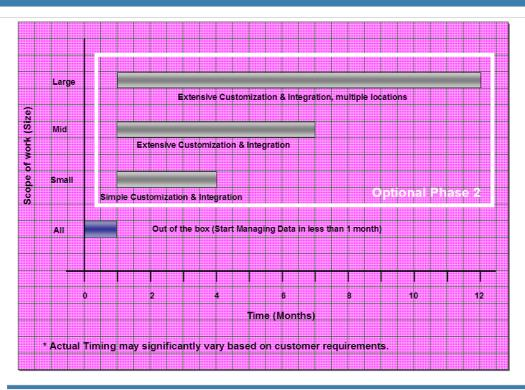
- Data management
 - Multi-year project
 - · Large investment in software AND services

Not with Altair's Data Manager!



ADM Deployment/Configuration Timing







5. LS-DYNA FORUM, Modeling Process Integration, 12th – 13th October 2006, Ulm

Copyright © 2006 Altair Engineering, Inc. All rights reserved.

26

Summary



Part Geometry


Part Mesh

BatchMeshing Process with Data Management

- BatchMeshing is a Standard Technology
- BatchMeshing creates a huge amount of data, which need to be modified, checked, mirrored, and revised.
- Altair Data Management is available as an "Out of the Box" product.
- The integration between BatchMeshing and Assembling with the ADM allows to check data and to work in a distributed environment to do the meshing of geometries and in parallel.
- Altair Data Manager
 - has Assembling Module included.
 - · provides high data security.

Results:

- Robust Process
- Multi-user Solution and Data Security
- Saving of time through automation of 30%
- Standardized, reliable, and reproducible Process and Method for Six-Sigma CAE.



Altair Batch Mesher



5. LS-DYNA FORUM, Modeling Process Integration, 12th – 13th October 2006, Ulm

Copyright © 2006 Altair Engineering, Inc. All rights reserved.

5. LS-DYNA Anwenderforu	m. Ulm 2006
-------------------------	-------------