A User-Defined Element Interface in LS-DYNA v971

Thomas Borrvall¹, <u>Tobias Erhart²</u>

¹ Engineering Research Nordic AB, Linköping, Sweden *thomas.borrvall@erab.se*

² Dynamore GmbH, Stuttgart, Germany tobias.erhart@dynamore.de

Abstract:

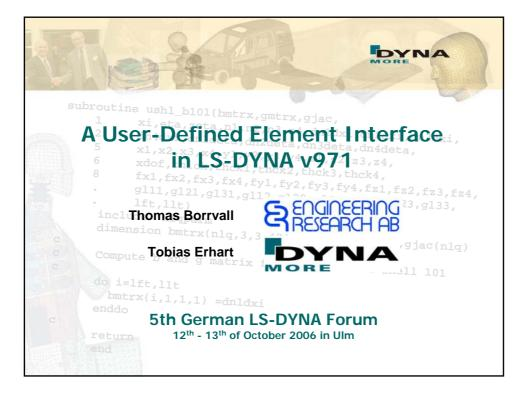
The user-defined features in LS-DYNA are powerful tools that allow users in academia or industry to verify research results in the context of general and complicated finite element applications. Implementation work concerns only the special field of interest, and there is no need for the comprehensive task of developing and maintaining the complete finite element software. One of the new user-defined features in LS-DYNA v971 is the possibility to define structural solid and shell elements. Up to a total of ten element formulations can be implemented in a single LS-DYNA executable both for explicit and implicit analyses. A high abstraction-level interface is in particular provided for numerically integrated elements, and stabilization schemes can easily be incorporated. There is also the option to implement resultant or discrete elements, and property parameters and history variables can be associated with the element. The interface is equipped with additional features that facilitates research on element technology, but also makes it perfectly suited for educational purposes. An overview of the procedure of implementing an element in the new interface as well as invoking it from the keyword input file will be presented.

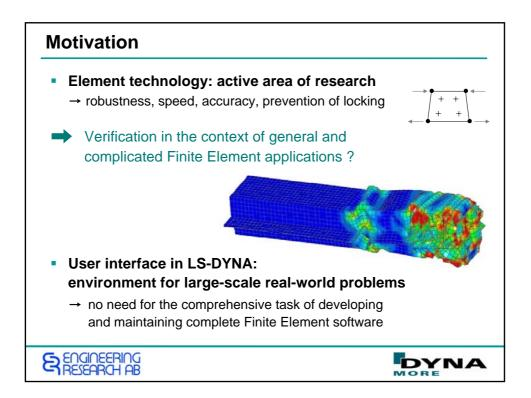
Keywords:

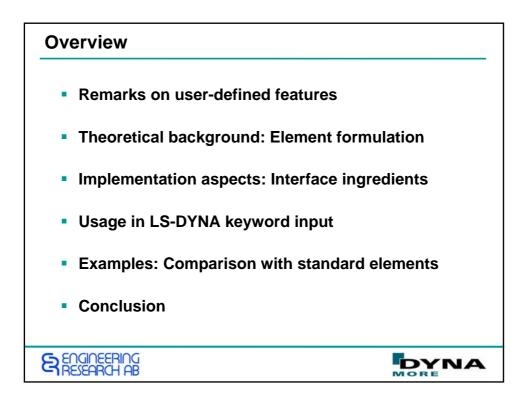
User interface, element technology, numerical integration, implementation.

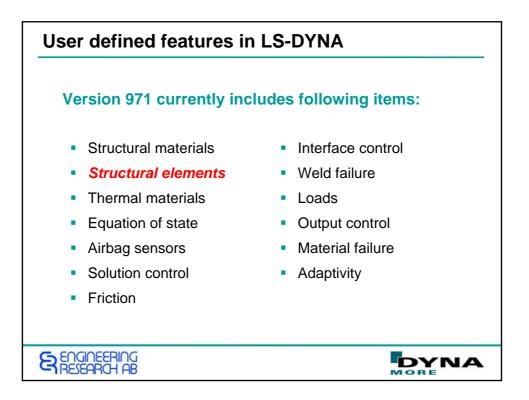
Reference:

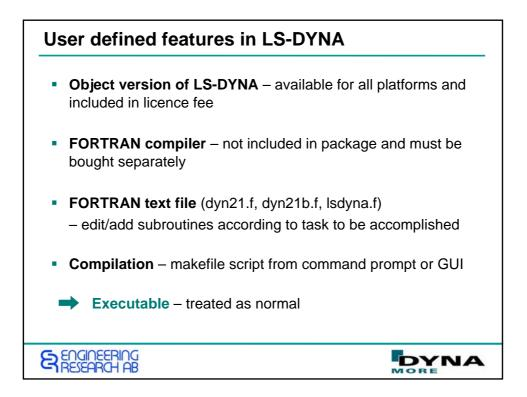
Borrvall, T. (2006): "A User-Defined Element Interface in LS-DYNA v971", Proc. 9th International LS-DYNA Users Conference, Dearborn, MI, USA, 18-11ff.

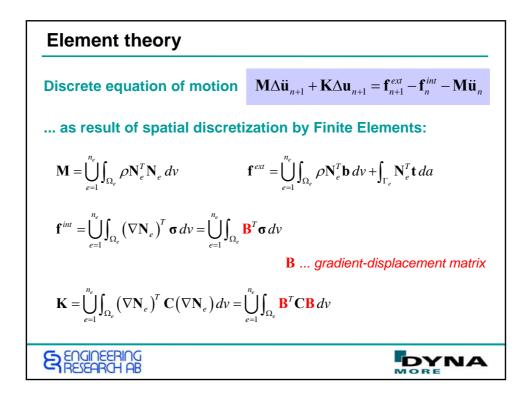


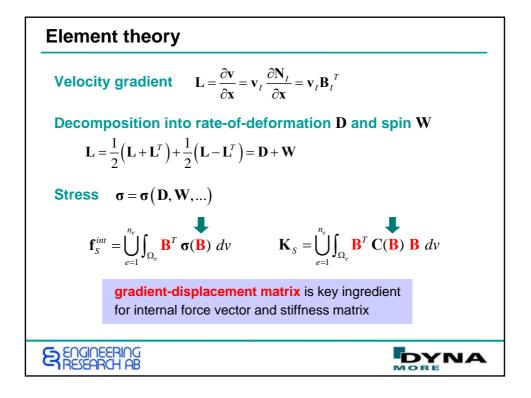


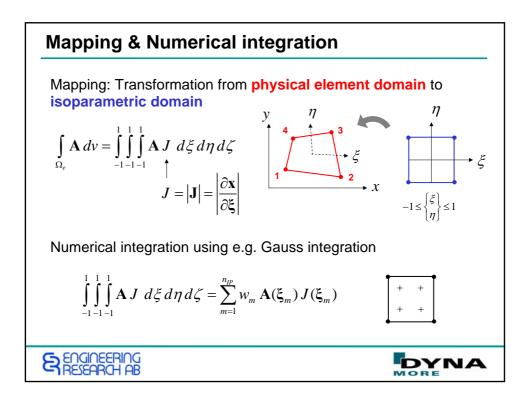


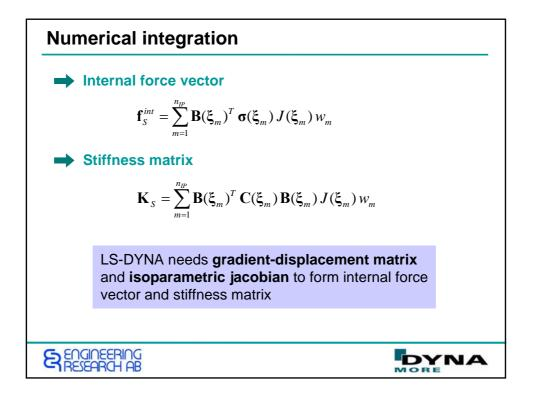


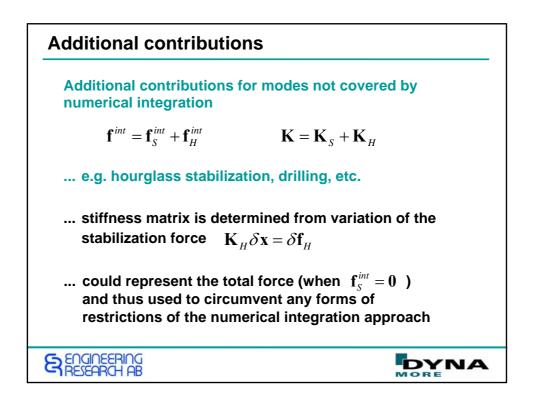


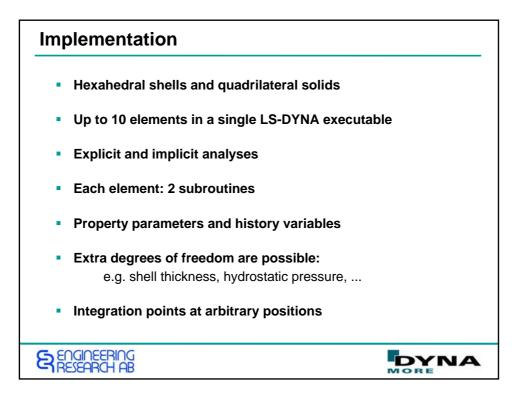




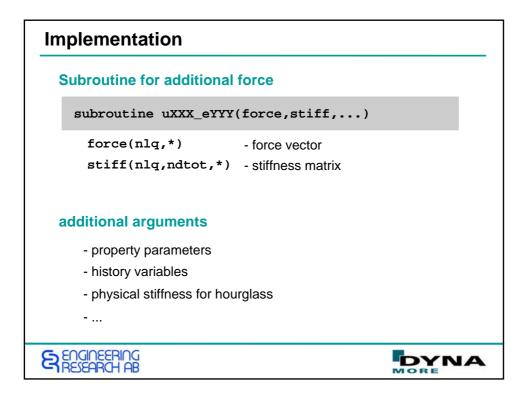




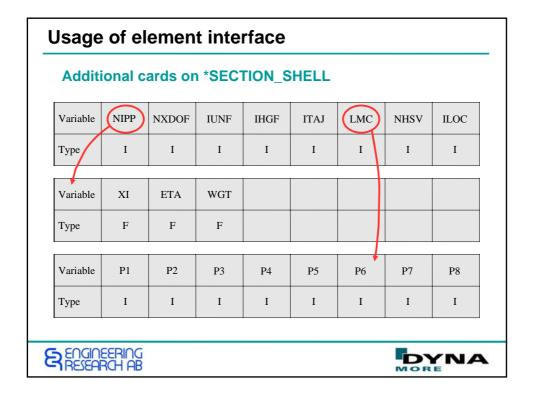




Implementation	
Subroutine for numerica	al integration
subroutine uXXX_bYY	Y(bmtrx,gmtrx,gjac,)
<pre>bmtrx(nlq,3,3,*) gmtrx(nlq,3,3) gjac(nlq)</pre>	- gradient displacement matrix - Jacobian matrix - scalar Jacobian (volume change)
additional arguments - nodal coordinates - isoparametric coordinates - shape function values	
RESEARCH AB	



Usa	age of e	lement	interfac	e		
• 1	nvoked on	*SECTIO	N_SHELL	and * SEC	TION_SO	LID card
	Variable	SECID	ELFORM			
	Туре	A8				
_			01 and 105 reading of		ed parame	eters
• /	Appendix	C in Keyw	ord User's	Manual ve	ersion 971	
E	ngineering Esearch ab					



Variable NIP NXDOF IHGF ITAJ LMC NHSV Type I I I I I Variable XI ETA ZETA WGT I	
Variable XI FTA ZETA WGT	
Type F F F F	
Variable P1 P2 P3 P4 P5 P6 P7	P8
Type I I I I I I I	I

