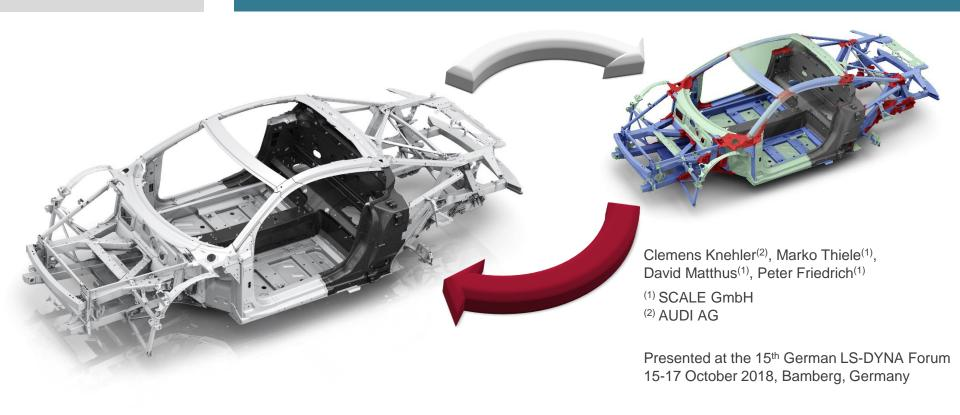


Prospects of integrating CAD and CAE in Simulation Data Management





Agenda

- Integrating CAD and CAE
- Body18 "Proof of Concept" at AUDI



- Proposed Approach
 - Data structure
 - Handling of connection information
- Implementation of Body18 "Proof of Concept"
 - Integration of CATIA for CAD and ANSA for CAE
 - Closing the gap between CAD and CAE
 - Crafting simulations for different solvers and disciplines on the same data
 - Project management
- Roundup
- Outlook







Agenda



Integrating CAD and CAE

■ Body18 "Proof of Concept" at AUDI

Audi

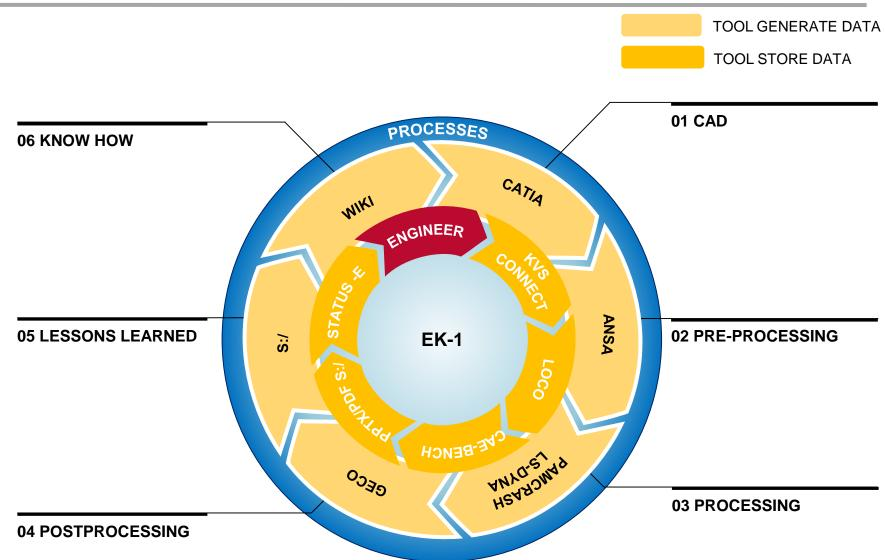
- Proposed Approach
 - Data structure
 - Handling of connection information
- Implementation of Body18 "Proof of Concept"
 - Integration of CATIA for CAD and ANSA for CAE
 - Closing the gap between CAD and CAE
 - Crafting simulations for different solvers and disciplines on the same data
 - Project management
- Roundup
- Outlook





Integrating CAD and CAE - motivation for Body18

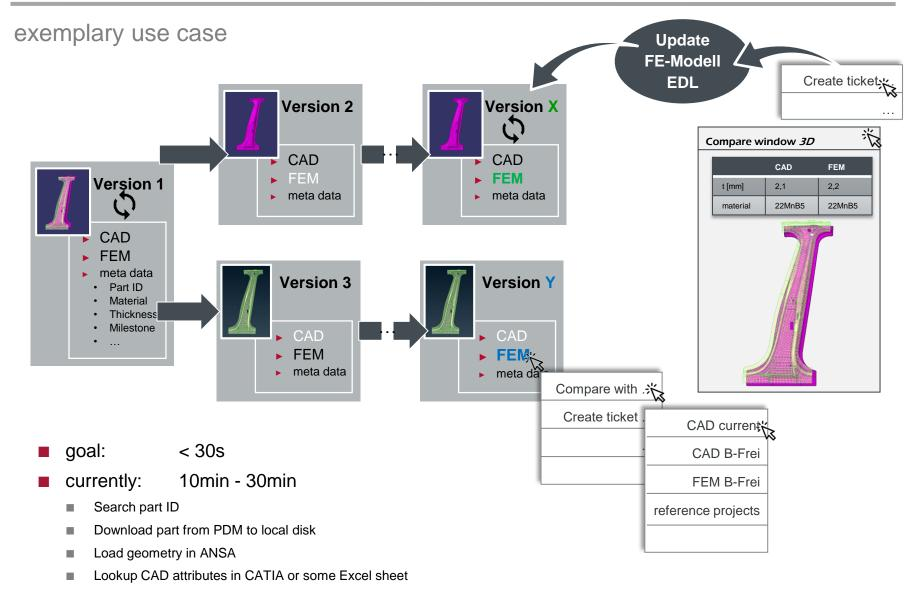






Integrating CAD and CAE - motivation for Body18





- Write E-Mail or call engineering service supplier to assign next task
- Send data to engineering service supplier through data exchange platform

Agenda

Integrating CAD and CAE



Body18 "Proof of Concept" at AUDI



- Proposed Approach
 - Data structure
 - Handling of connection information
- Implementation of Body18 "Proof of Concept"
 - Integration of CATIA for CAD and ANSA for CAE
 - Closing the gap between CAD and CAE
 - Crafting simulations for different solvers and disciplines on the same data
 - Project management
- Roundup
- Outlook





Body18 "Proof of Concept" at AUDI - goals





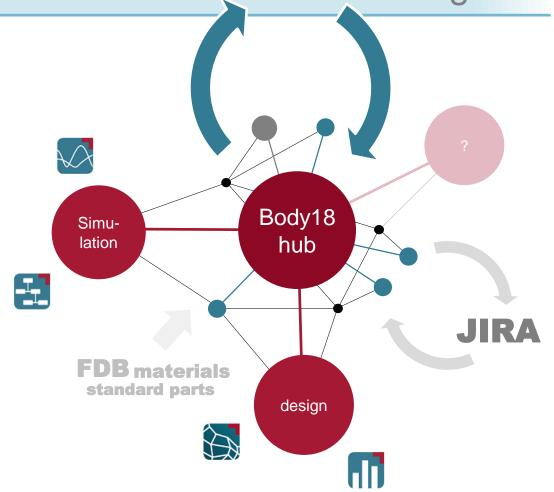
PDM / CONNECT

central data backbone and storage

 Supplement existing PDM with team collaboration

Focus

- Instant collaboration
- Integrate CAD and CAE apps
- Seamless data integration between CAD and CAE
- Integration of project management system (JIRA)
- Create common platform to integrate further apps

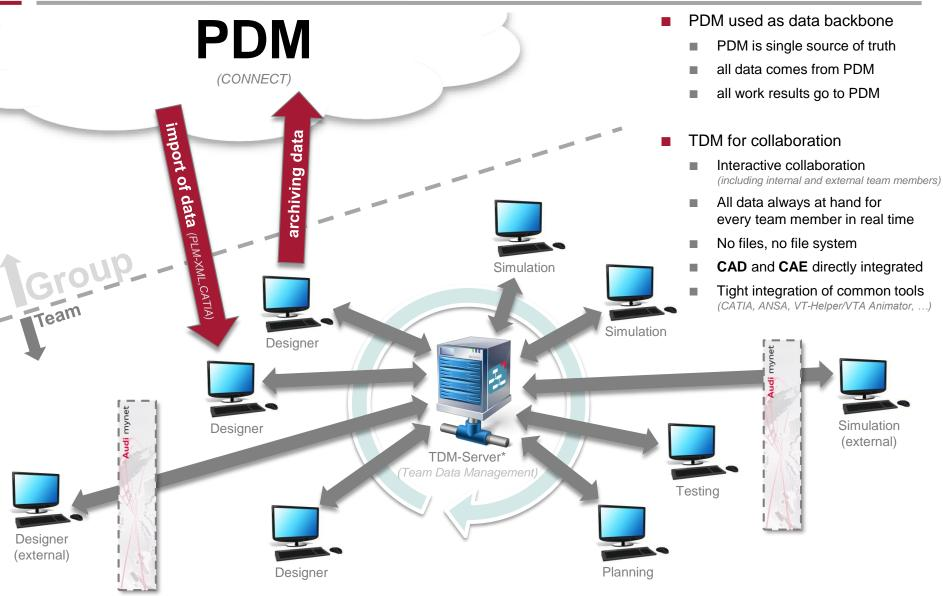




Body18 "Proof of Concept" at AUDI - setup

SCALE





^{*} The Body18 "Proof of Concept" at AUDI has been set up using an existing LoCo-Server installation

Agenda

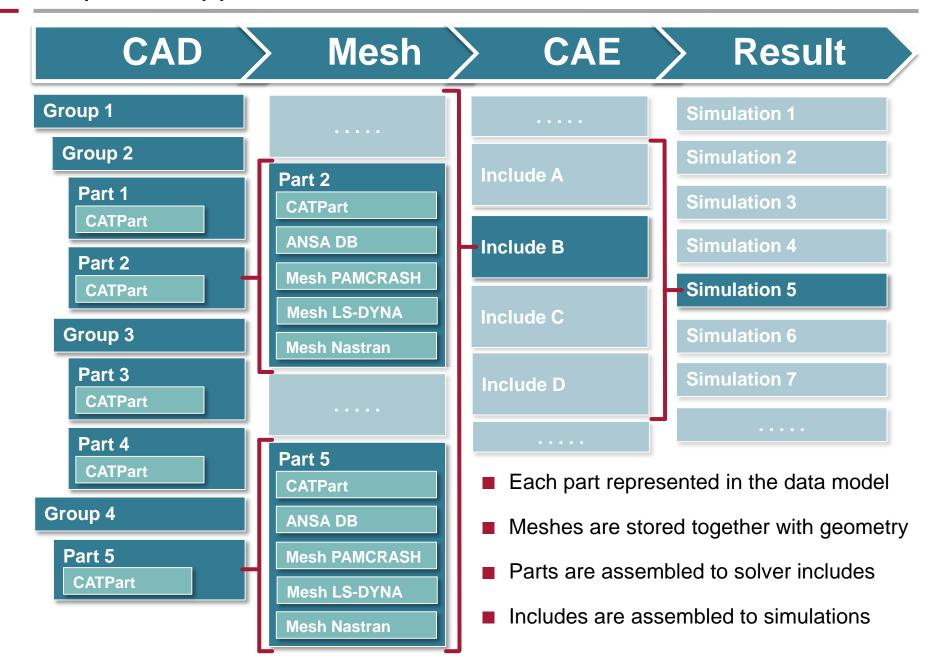
- Integrating CAD and CAE
- Body18 "Proof of Concept" at AUDI



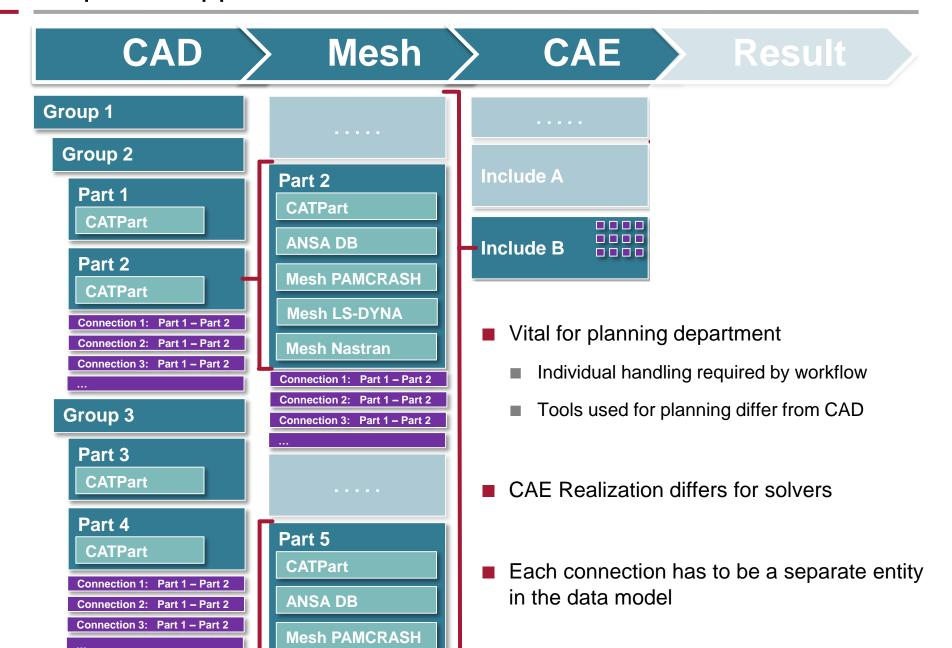
- Proposed Approach
 - Data structure
 - Handling of connection information
 - Implementation of Body18 "Proof of Concept"
 - Integration of CATIA for CAD and ANSA for CAE
 - Closing the gap between CAD and CAE
 - Crafting simulations for different solvers and disciplines on the same data
 - Project management
 - Roundup
 - Outlook







Proposed Approach - connection information



Agenda

- Integrating CAD and CAE
- Body18 "Proof of Concept" at AUDI



- Proposed Approach
 - Data structure
 - Handling of connection information
- Implementation of Body18 "Proof of Concept"

QQQQ Audi

- Integration of CATIA for CAD and ANSA for CAE
- Closing the gap between CAD and CAE
- Crafting simulations for different solvers and disciplines on the same data
- Project management
- Roundup
- Outlook



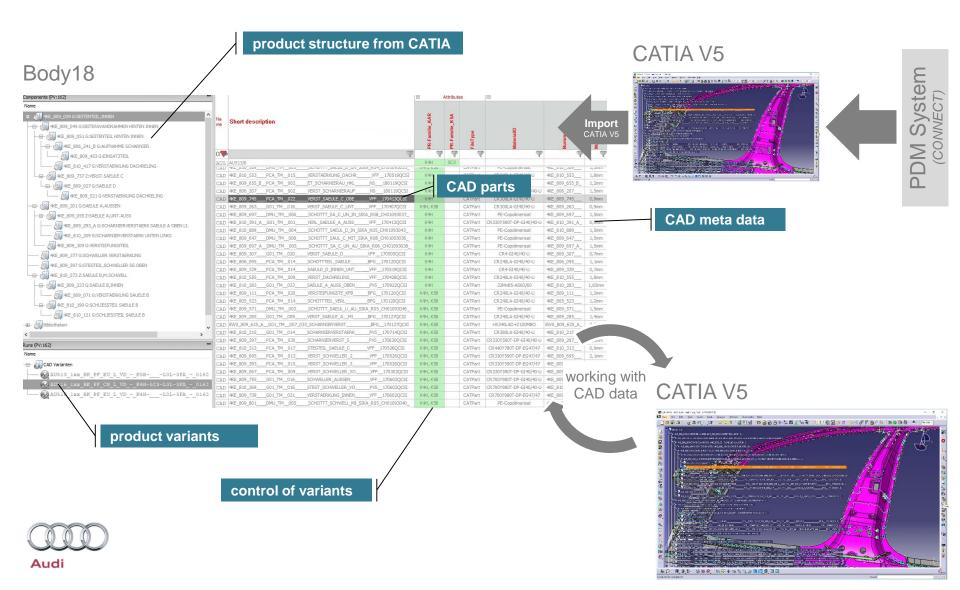
CAD Mesh CAE Result

Group 1 Group 2 Part 1 **CATPart** Part 2 **CATPart** Connection 1: Part 1 - Part 2 Connection 2: Part 1 - Part 2 Connection 3: Part 1 - Part 2 **Group 3** Part 3 **CATPart** Part 4 **CATPart** Connection 1: Part 1 – Part 2 Connection 2: Part 1 - Part 2 Connection 3: Part 1 - Part 2

Callenges

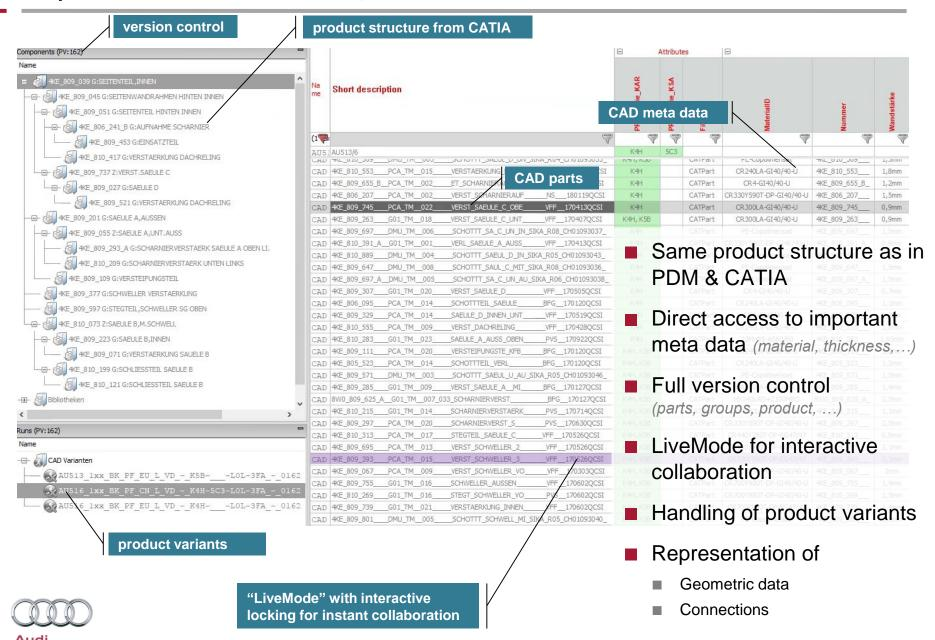
- Simultaneous editing in CATIA by multiple team members
- Handling of connections and metadata directly in TDM
- Changes made in TDM have to be reflected in CATIA and vice versa
- Fast loading into CATIA
-

Implementation - CATIA



Implementation - handling CAD data





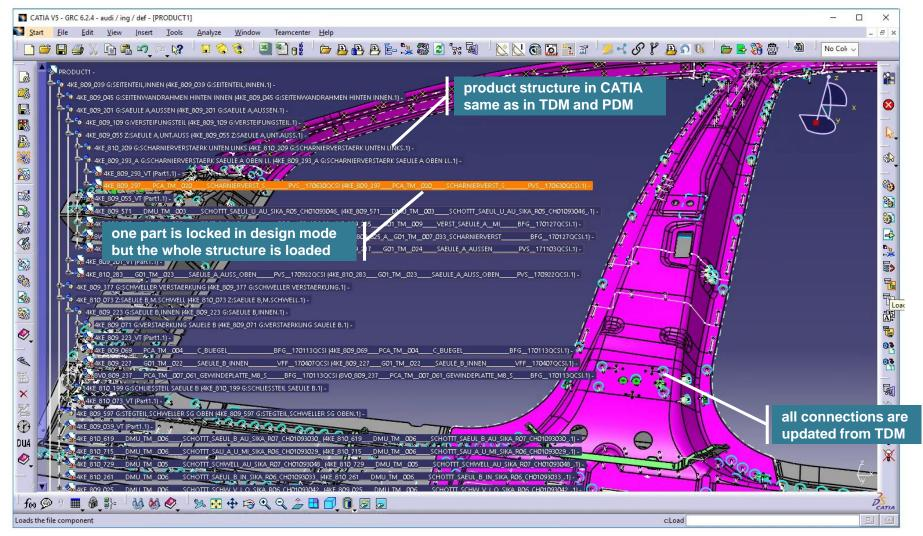
Implementation - CATIA



CATIA V5*

*the CATIA V5 integration for the "Body18" has been implemented by csi Entwicklungstechnik GmbH





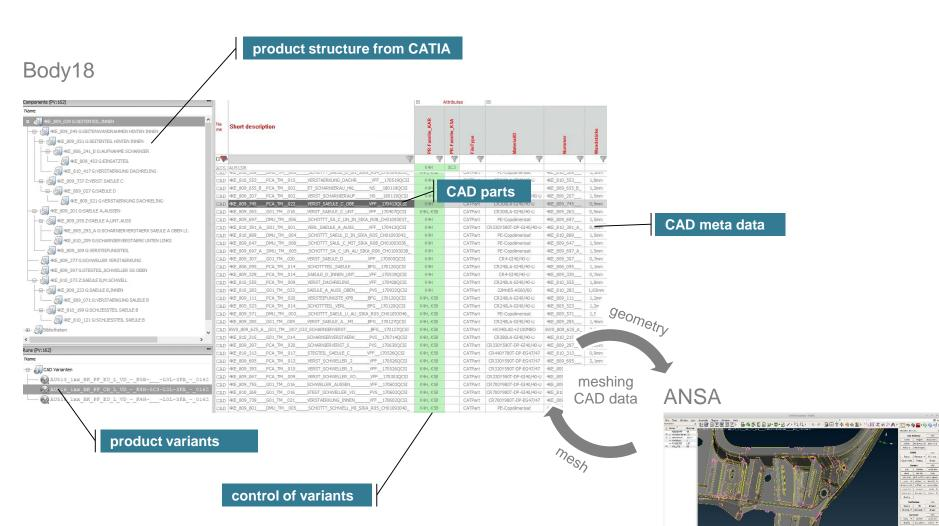


CAD Mesh CAE Result

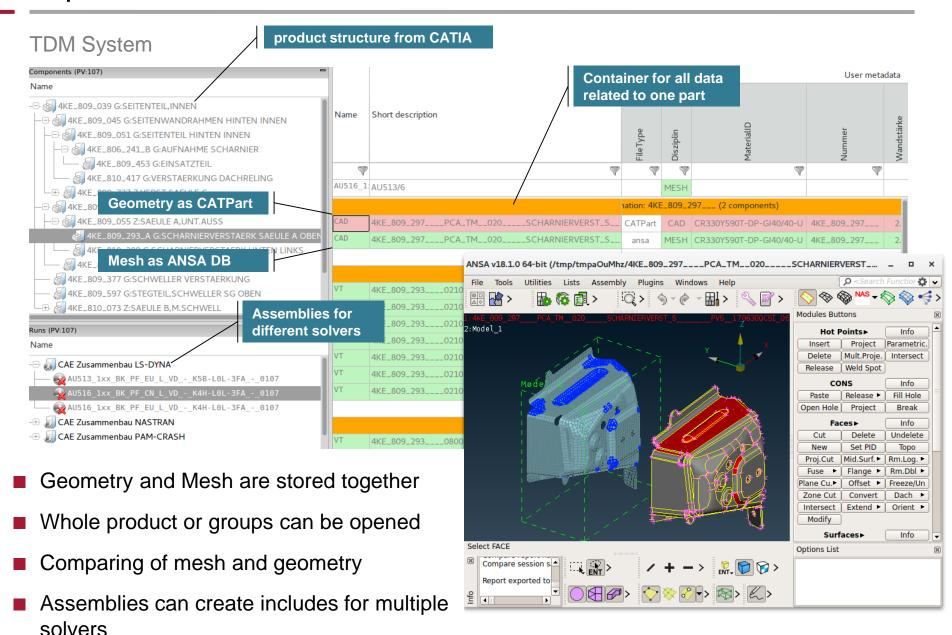
Part 2 **CATPart ANSA DB Mesh PAMCRASH** Mesh LS-DYNA **Mesh Nastran** Connection 1: Part 1 - Part 2 Connection 2: Part 1 - Part 2 Connection 3: Part 1 - Part 2 Part 5 **CATPart ANSA DB Mesh PAMCRASH**

Challenges

- Handling of geometry for meshing
- Handling of meshes for working with the simulation models
- Connections created on the fly in ANSA from TDM system
- The whole product can be opened at once
- Changes are saved to each part and connection individually
- ...



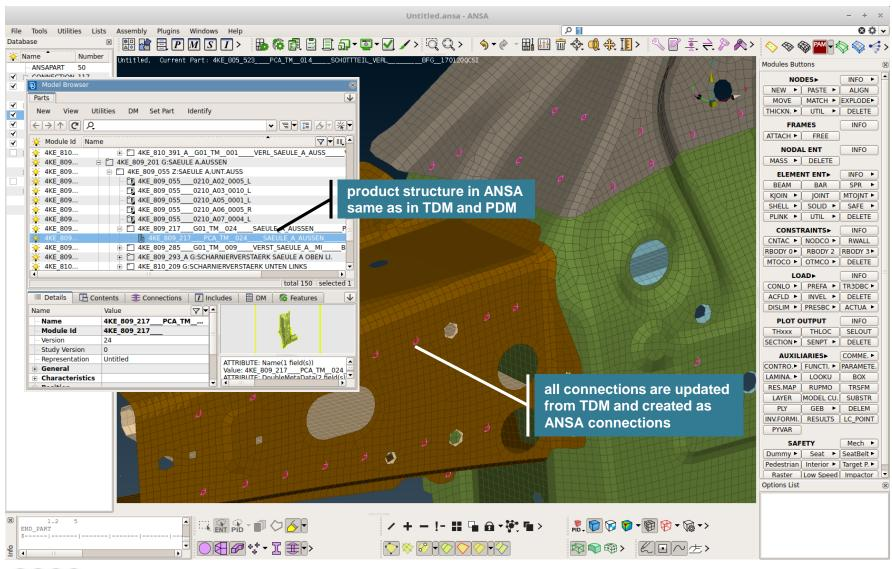
Implementation - ANSA



Implementation - ANSA



ANSA



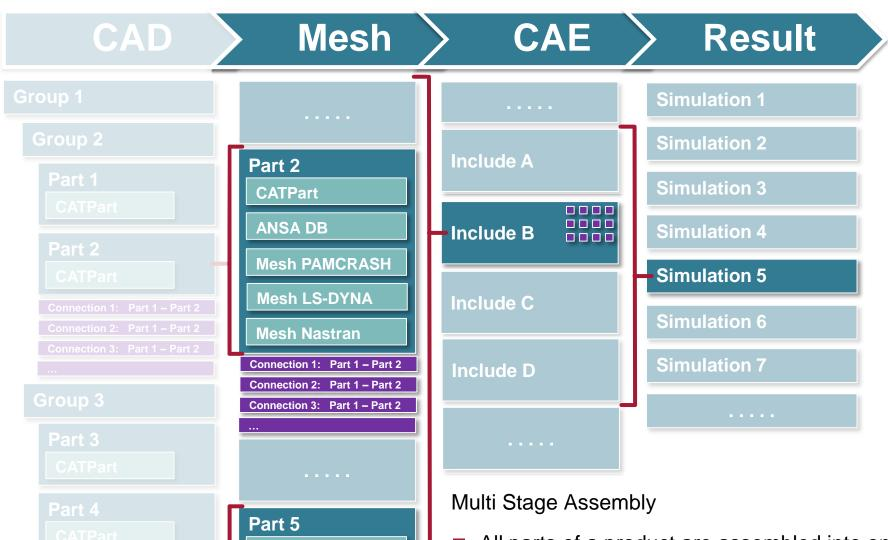


CATPart

ANSA DB

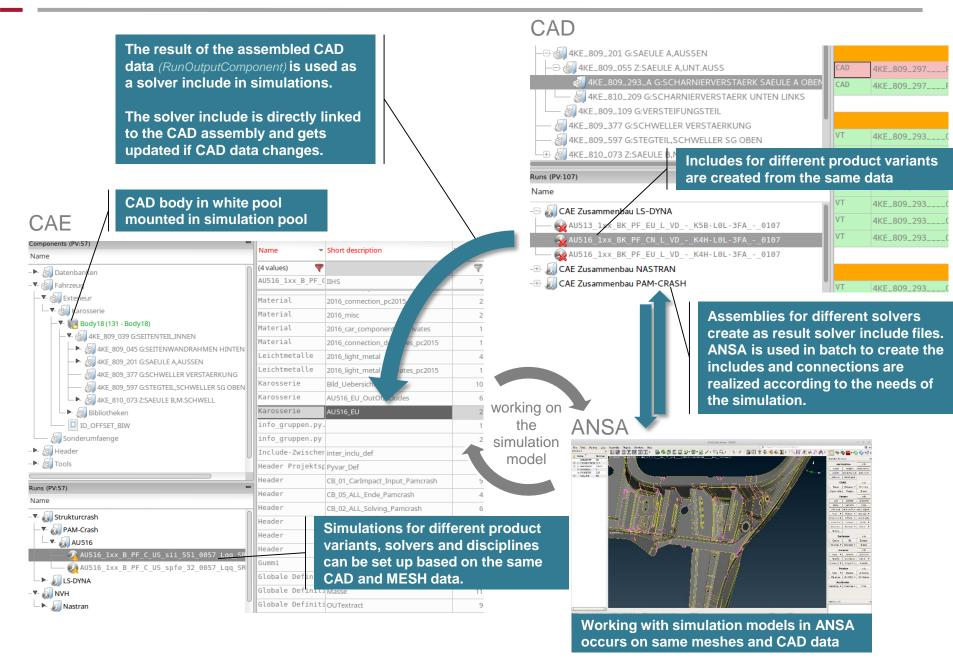
Mesh PAMCRASH



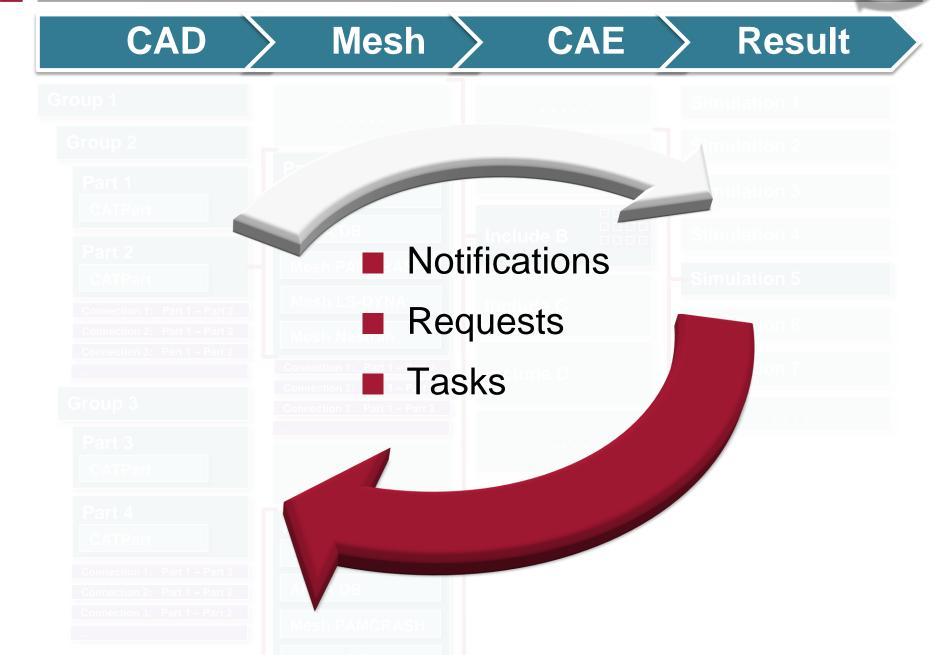


- All parts of a product are assembled into one include including connections
- Include can be used alongside other existing solver includes in simulations

Implementation - closing the gap to CAE



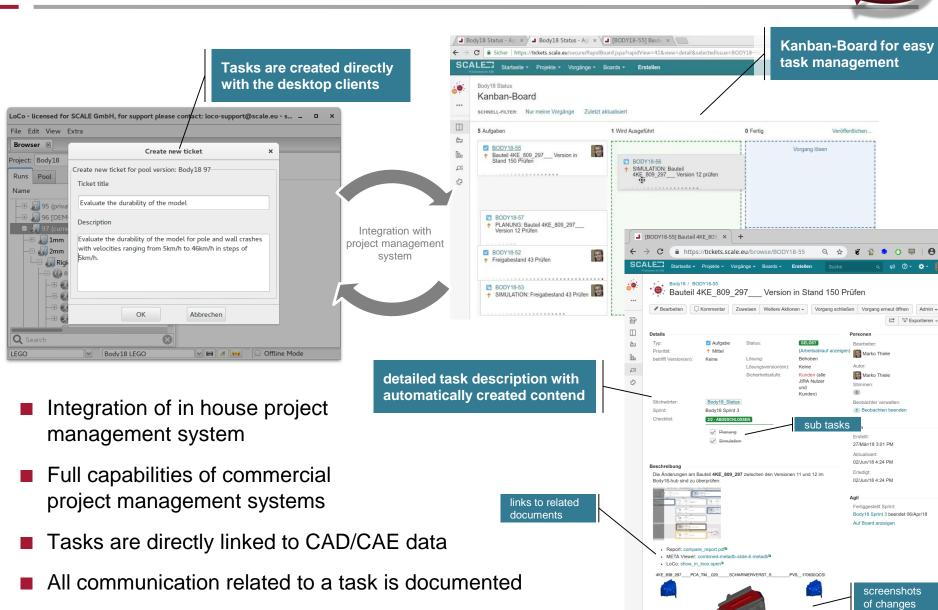




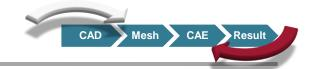
Implementation - project management

🗙 JIRA 🔐 OpenProject





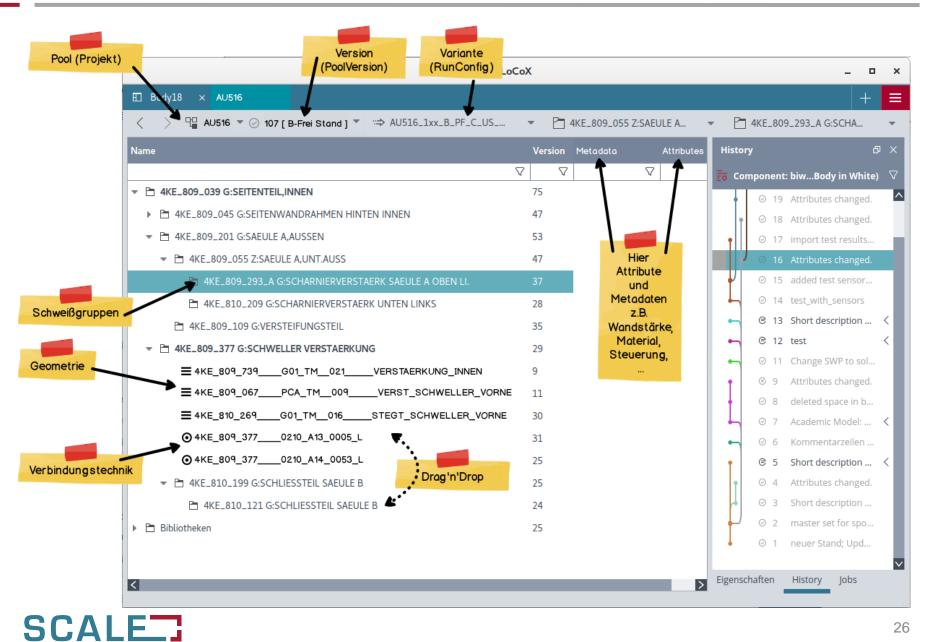
Roundup



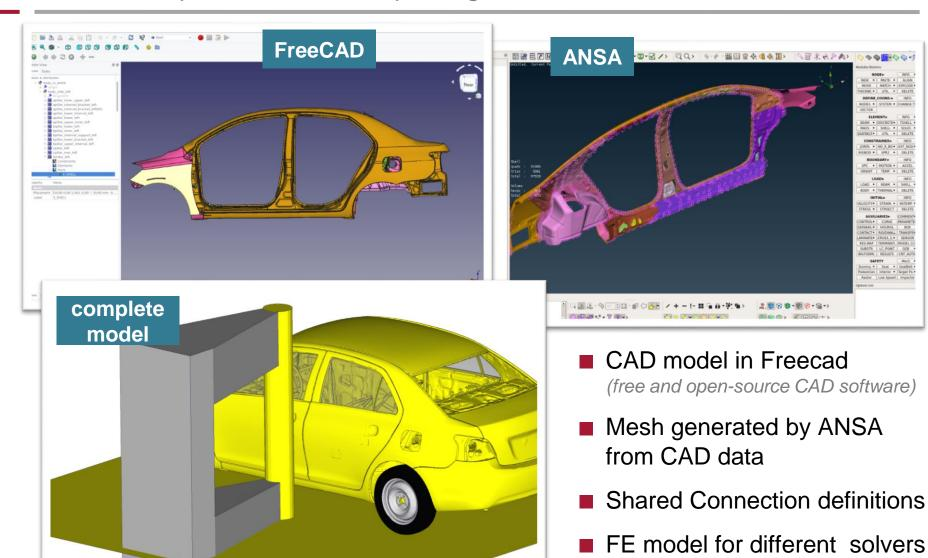
- Simultaneous working with CAD data in CATIA
- Geometry and meshes handled as one object (part)
- Seamless transition between CAD and CAE
- Using the same Geometry and Meshes for
 - Multiple product variants
 - Simulating with different solvers
 - Load cases in different disciplines
- Integration of project management tools



Outlook — upcoming GUI for designers in CAx-Hub



Outlook – public DEMO setup using FreeCAD and ANSA





and disciplines (including LS-DYNA

for NVH and Crash)

so long, and thanks for all the fish...

